
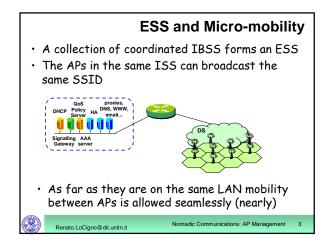
AP Management and Handover support

CapWap and 802.11f

Renato Lo Cigno - Alessandro Villani www.dit.unitn.it/locigno/didattica/NC/

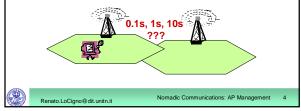




1



- How to position APs?
- How to assign them channels and power level?
- What happens if I add/remove and AP
- How fast is the re-association to an new AP if I'm roaming the area?





AP Coordination (2)

- Centralized management?
- Distributed coordination?
- What layer (Ethernet or IP)?
- What functionalities
- Integration with user management?
- What about resources?

Renato.LoCigno@dit.unitn.it

9

• Can we balance their use?

Nomadic Communications: AP Management 5

IEEE vs. IETF

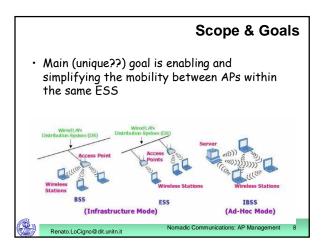
Nomadic Communications: AP Management

6

- Two main proposal for standardization of an Inter Access Points Protocol – IAPP
- One in IEEE: 802.11f (already standard ... not much implemented ⁽³⁾) mainly supports coordinated handovers, 802.11r (resource management), 802.11k (fast handover for vehicular applications
- One in IETF: capwap (Control And Provisioning of Wireless Access Points), not yet definitive (RFCs 4118, 4565, 4564, 3990, plus drafts), omni-comprehensive, not much focused on handovers
- Proprietary solutions (Cisco, Avaya, ...)

Renato.LoCigno@dit.unitn.it

802.11f



IEEE 802.11f

Nomadic Communications: AP Management

9

- Recommendation to implement an Inter-Access Point Protocol (IAPP) over a Distribution System (DS) possibly wireless
- Not much used, also because of limited functionalities

Renato.LoCigno@dit.unitn.it

 Standard available @ http://standards.ieee.org/getieee802/download /802.11F-2003.pdf

Realization & Implementation

Nomadic Communications: AP Management 10

Nomadic Communications: AP Management 11

Nomadic Communications: AP Management

12

- IAPP is an application level protocol
- Runs directly on ethernet multicast or on IP multicast, obviously enclosed within the DS
- The standard provides primitives for handover only
- Requires the presence of a Radius server for management purposes
- APs should be registered on the Radius server
- Uses standard MIBs for accessing managing the AP data

Renato.LoCigno@dit.unitn.it

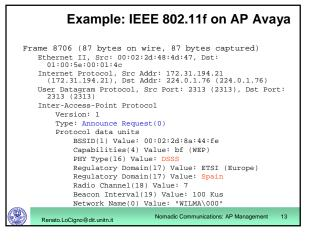
Renato.LoCigno@dit.unitn.it

Renato.LoCigno@dit.unitn.it

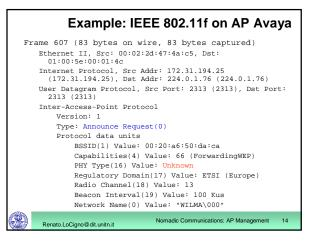
Some more stuff ... IAPP is not a routing protocol, and assumes a 802-based DS IAPP is not concerned with user data delivery No address management is considered, STA must have/obtain valid addresses May keep a table of physically adjacent APs to support handovers and to do load balancing If IAPP is used all APs with the same SSID on the same DS are part of the same ES


IEEE 802.11f: primitives (examples)

- IAPP-INITIATE/ADD/TERMINATE: create an ESS, add a node (1 AP) to it, terminate one node
- IAPP-MOVE.request/indication(STA, AP1): indicates on the multicast group that STA reassociated with AP1
- APP-MOVE.response/confirm(STA, AP1, AP2): transmit all information relevant to STA from the old association AP2 to the new association AP1









Example: IEEE 802.11f on AP Avaya

Frame 8746 (105 bytes on wire, 105 bytes captured) Ethernet II, Src: 00:02:24:47:40:65, Dat: 01:00:5e:00:01:46 Dat dat: 224.01.176 (224.01.176) Dat dat: 224.01.

CapWap

capwap basics

Nomadic Communications: AP Management

18

- Not alternative to any 802.11 standard/proposal
- Takes a "wide-network (or network-wide?)" perspective w.r.t. the "local-network" perpective of 802
- Indeed, in the end, it is alternative to 802.11f
- Starts providing an interesting classification of different WLAN solutions all supported by 802.11

٩

Renato.LoCigno@dit.unitn.it

capwap taxonomy

Nomadic Communications: AP Management 19

• AP used as a generic, legacy term

Renato.LoCigno@dit.unitn.it

Renato.LoCigno@dit.unitn.it

Renato.LoCigno@dit.unitn.it

- WTP Wireless Termination Point: A point of wireless access to the network
- may or may not implement all APs functionalities
 if not is also known as "thin-AP"
- AC Access Controller: centralized point of control if many WTPs are jointly controlled by a back-end unit

Capwap functions • RF monitoring • radar detection • noise and interference detection • measurement. • RF configuration • for retransmission • channel selection/assignment • transmission power adjustment • WTP configuration • WTP configuration • WTP firmware loading (e.g. granting network wide consistency) • Network-wide STA state information • information for value-added services • mobility and load balancing. • ... • Mutual authentication between network entities

WLAN arch: autonomous

Nomadic Communications: AP Management 21

Nomadic Communications: AP Management

20

- Traditional WLAN architecture (a WTP is an AP as we know and use every day)
- Each WTP is a single physical device
- Implements all the 802.11 services,
- Configured and controlled individually
- Can be monitored and managed via typical network management protocols like SNMP
- Such WTPs are sometimes referred to as "Fat APs" or "Standalone APs"

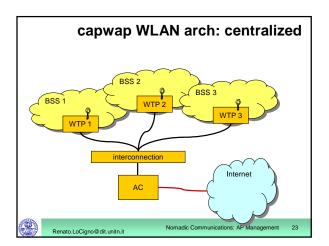
capwap WLAN arch: centralized

• Hierarchical architecture

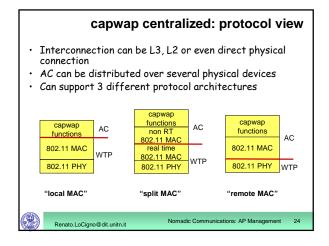
Renato.LoCigno@dit.unitn.it

- One or more Access Controllers (ACs) manage a large number of WTPs
- + AC can be the aggregation point for the data plane
- AC is often co- located with an L2 bridge (Access Bridge), a switch, or an L3 router (Access Router)
- Much better manageability for large scale networks
- IEEE 802.11 functions and CAPWAP control functions are provided by the WTP devices and the AC together
- The WTPs may no longer fully implement 802.11 functions
- + WTPs are sometimes called "light weight" or "thin APs"

Nomadic Communications: AP Management 22









capwap centralized: AC-WTP Interface

- Discovery: The WTPs discover the AC with which they will be bound to and controlled by
- Authentication: WTPs must authenticate with AC (and possibly vice-versa)
- $\cdot\,$ WTP Association: WTP registers with the AC
- Firmware Download: WTP pull or AC push the WTPs firmware
- Control Channel Establishment: The WTP establishes an IP- tunnel with the AC

Renato.LoCigno@dit.unitn.it

Renato.LoCigno@dit.unitn.it

 Configuration Download: AC push configuration parameters to the WTP

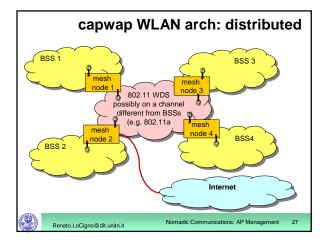
capwap WLAN arch: distributed

Nomadic Communications: AP Management 25

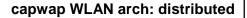
- Wireless nodes can form a distributed network among themselves, via wired or wireless media
- A wireless mesh network is one example
- Some of these nodes may have wired Ethernet connections acting as gateways to the external network
- Mesh Networks are a "chapter" by themselves in our course, due to the interesting applications and routing problems

Nomadic Communications: AP Management

26







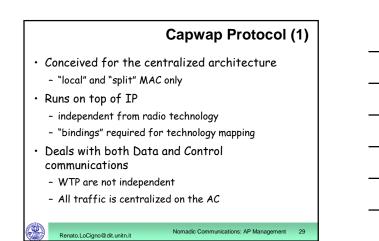
- APs or mesh nodes are peers
- No centralized management
- Service support model??
- Interesting IAPP protocol issues and interesting distributed algorithms issues

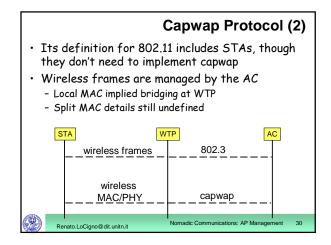
Wireless Meshes

Renato.LoCigno@dit.unitn.it

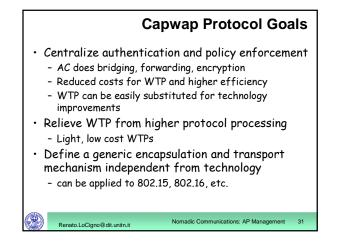
- Can solve problems of remote area coverage
- Can extend, improve, make resilient Internet Access

Nomadic Communications: AP Management 28









Capwap Transport

Nomadic Communications: AP Management

32

- UDP-like encapsulation
- Builds on top of DTLS (Datagram Transport Layer Security)
 - Not yet widely deployed
 - Cryptographic layer for connectionless services
- Establish a session on WTP connection to the AC
 - Authentication

Renato.LoCigno@dit.unitn.it

- Connection
- Operation (indefinite, until the WTP is on)

 WTP
 AC

 Discover Request (opt.)
 Discover Response (opt.)

 ClientHello
 Discover Response (opt.)

 ClientHello
 HelloVerifyReg(cookie)

 CientHello(cookie)
 ServerHello; Certificate; ServerHelloDone

 exchange certificate, key, setup ciphered channel
 (DTLS session is established at this point)

