## Nomadic Communications





Renato Lo Cigno LoCigno@disi.unitn.it - Tel: 2026

Alessandro Villani avillani@science.unitn.it – Tel: 1592

Dipartimento di Ingegneria e Scienza dell'Informazione

Home Page: http://isi.unitn.it/locigno/index.php/teaching-duties/nomadic-communications



# Copyright

#### Quest'opera è protetta dalla licenza:

Creative Commons
Attribuzione-Non commerciale-Non opere derivate
2.5 Italia License

Per i dettagli, consultare <a href="http://creativecommons.org/licenses/by-nc-nd/2.5/it/">http://creativecommons.org/licenses/by-nc-nd/2.5/it/</a>





## What do you find on the web site

- Exam Rules
- Exam Details ... should be on ESSE3, but ...
- Generic (useful) information
- Teaching Material: normally posted at least the day before the lesson
- Additional Material and links
- Laboratories groups, rules, description and hints
- News, Bulletin, How to find and meet me and Alessandro, etc.

...

The web site is work in progress and updated frequently (that's at least my intention)

Please don't blame ME if you did't read the last news ©





#### Why "Nomadic"

- Mobile vs. nomadic
- Cellular vs. HotSpot
- Local wireless communications

#### Some rehearsal

- Access Control Protocols
- Protocols and architectures
- Services and primitives
- IEEE 802 project
- Nomadic communications positioning





#### WLAN

- 802.11 Standard
- 802.11 MAC
- 802.11b/g/a/h PHY
- QoS and Differentiation enhancement: 802.11e
- Mesh networks: 802.11s & other protocols
- Other extensions: 802.11f/n/p/...



#### Ad-Hoc Networks

- Stand-Alone WLANs
- Routing and multi-hop in Ad-Hoc networks

#### Personal Area Networks and WSNs

- Bluetooth
- 802.15 (ZigBee)
- Sensor and Actuator Networks
- Vehicular Networks
  - Problems and scenarios

# Laboratories

- Intended to be experimental labs
  - Hands on the material (hardware/software)
  - Configuration of devices
  - Measurements and results interpretation
- Centered on 802.11
  - We have material and experience
  - Devices are easy to configure and use
  - They are not meant to cover all the course material
  - They are not meant to give you notions but a working methodology



#### Laboratories

- We have four different experiments, but will be grouped to have only two reports, topics may include:
  - Configuring APs and measuring throughput performances
  - Identifying and Authenticating Users with Radius
  - Ad-Hoc Networking: setup and management, throughput, interference
  - Channel-level security: WEP and WPA2, identifying weak points and cracking (if possible) the security
  - ... we cange specific topics from year to year
- Labs are on Wednesdays (14.30-18.30) and start on March 16 (LW1)
- Fridays (14.30-18.30) we have reserved a room and the mobile lab for you to work alone to complete the work and start writing the reports
- You have to group up in 2-4 students to run the experiments and write the reports
  - Groups must be defined before LW1 and are STABLE until the end of the course





#### How to define groups:

- talk to each other, find common interests and "presumed" exam dates (it is better, not mandatory, but better, if groups take the exam together)
- group up in 3 (best number) or 2 or 4, "singles" are not accepted,
   one of the aims of the labs is also to teach you to work together
- within Friday March 11, send an e-mail to Alessandro and me with the names and e-mail addresses of the group components



#### Laboratories

- We have reserved addition hours of the mobile lab on Fridays 14.30-18.30 to allow finishing experiments and measurements, Alessandro will give details on its use and rules to follow
- Lab reports are mandatory
- Each report is evaluated on a scale 0-8 and all together sum up to roughly 50% of the exam evaluation, though not in an "algebric" sense, e.g:
  - 12 in lab reports does not mean that you have a strict upper bound of 26
  - 16 does not mean that you will surely pass the exam
- If reports are delivered within 2 weeks from the official delivery date (defined later on by Alessandro), then Alessandro will have a look at them and advise if additional work/refinement is suggested, otherwise they go directly to me for evaluation
  - Alessandro advices are not an evaluation, just suggestions on improvements ... so don't come to me and say "but Alessandro said it was O.K.", that's not true by definition.



#### Laboratories

- The focus is on experimental science
  - Devise an experiment, find interesting "measures" and define them
  - Set it up, explain it carefully so that it is replicable a fundamental property of science!!
  - Take data and measurements
  - Check them quickly and immediately, so that if there are problems additional data can be collected
  - Present results carefully, in a readable way
  - Give an interpretation of the results based on the theoretical knowledge you have



### **Why Nomadic**

- Cellular Networks widely diffused
  - Expensive
  - Omnipresent
  - Still voice/small terminal oriented
- The Internet while around requires
  - Different (faster/cheaper) network
  - Don't need to use it while moving
  - Want to have it "around" but not necessarily everywhere




#### A Fundamental Difference

#### Wireless Network

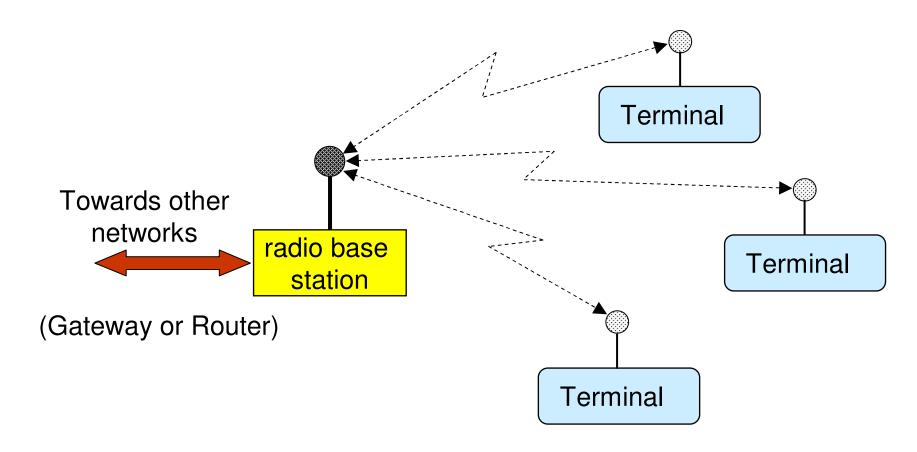
(sub)net where the access is on a tetherless channel, can be your cordless at home!

#### **Cellular Network**

a global network where the topological coverage is obtained with a set of adjacent or overlapping areas called *cells*. The mobile terminal (user) can move from one cell to the other keeping the communication seamlessly active

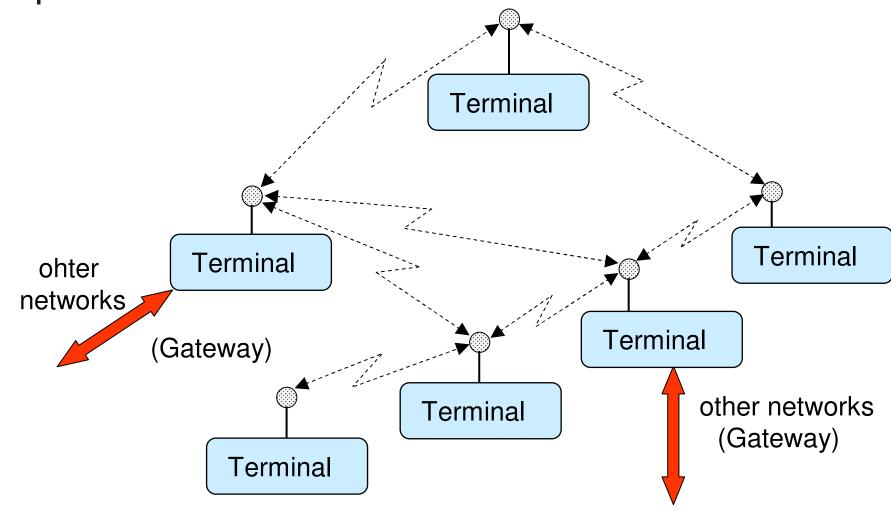


# Wireless Network with a Fixed Point of Access






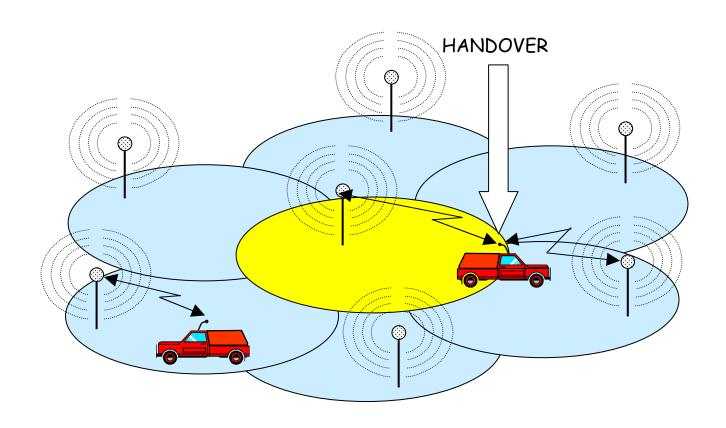
# **Ad-Hoc Self Configuring Wireless Network**







#### **Cellular Network**





#### Wireless Local Access

- Nomadic communications are characterized by a first (second, third ...) wireless hop, then a connection to the global network
- Short range radio
- Normally shared medium
- Generally Best-Effort
- Need for authentication identification authorization (or not??)
- Warchalking is not sustainable (at least for HotSpots and professional support)



### **Access Protocol Rehearsal**

what you *already know* but don't *remember* what you *should know* but are not *aware* 





#### Classification of LAN MAC protocols

- 3 types
  - Contention or Random Access (Aloha, CSMA/CD, Ethernet)
  - Ordered Access (Token Ring, Token Bus, FDDI)
  - Slotted with reservation (DQDB, Res-Aloha)
- Evaluation/Performance Parameters
  - Throughput (capacity and carried traffic)
  - Fairness
  - Delay (access, propagation, delivery)
  - Topology, Resilience, Network dimension, Number of Stations, ....



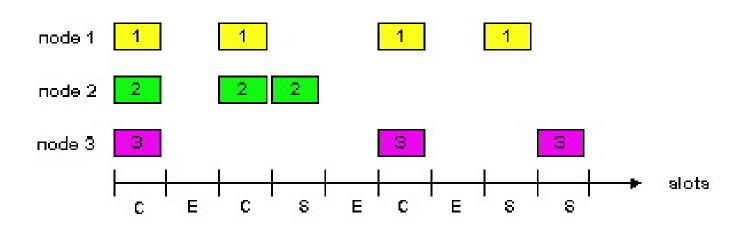
#### Random Access Protocols

- A node in transmit a packet
  - At line speed R
  - without coordination with others
- If more than one node transmit at the same time...... ⇒ collision
- Random Access (or contention based) MAC protocols specify:
  - How to randomize the initial access
  - How to recognize a collision
  - How to retransmit the packet after a collision



#### Slotted Aloha

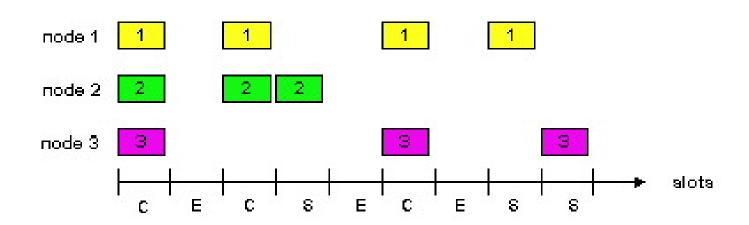
- Time is divided in equal length slots
- Nodes transmit at the beginning of the slot only
- In case of collision retransmit either with probability p or after a random delay till success



UNIVERSITÀ DEGLI STUDI DI TRENTO

# Slotted Aloha: homework

- Compute collision probability in case of Poisson Arrivals
- Compare the p-retransmission policy with the delayed retransmission one
  - are they equal? in what conditions?



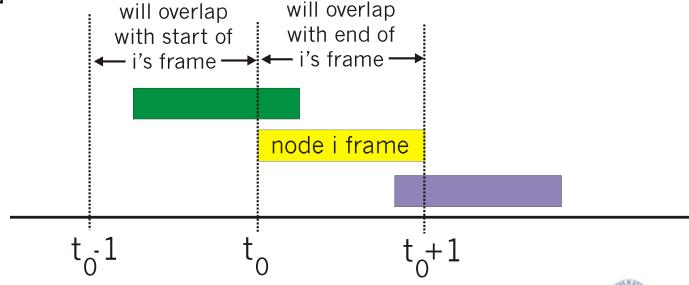
Success (S), Collision (C), Empty (E) slots





- Simpler, no slots no synchronization
- Transmission at any time, retransmission too, only random delay possible after collisions
- Collision probability is increased
  - yellow packet collides with other packets in

 $[t_0-1, t_0+1]$ 





#### **Comments**

- Simple protocols
- Throughput is very limited due to collisions
  - with Poisson arrival hypotheses the maximum efficiency is
    - 18% ALOHA
    - 37% SLOTTED ALOHA
  - With other traffic may be larger/smaller
- Unstable protocols (throughput goes to zero at high loads)!!!
- At low loads access delay is close to zero
- Access delay is not guaranteed nor bounded!!



### CSMA: Carrier Sense Multiple Access

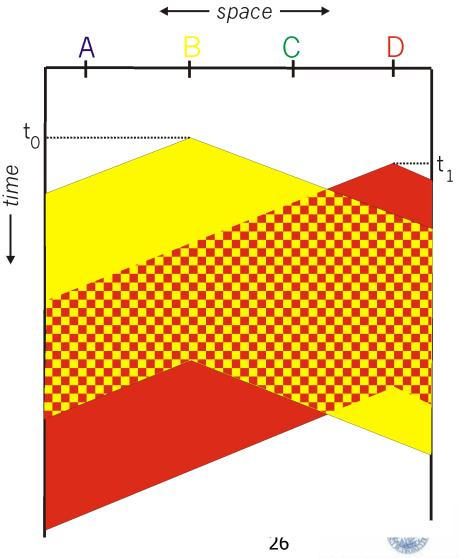
- Conceived to increase throughput
- Stations listen to the channel before transmitting
  - If channel is free: Transmit Packet
  - If channel is occupied delay transmission
    - 1- persistent CSMA: Immediate transmission on free channel
    - 0-persistent CSMA: Retry after a long random delay
    - p-persistent CSMA:
      - With probability p behaves as 1-persistent
      - With probability (1-p) behaves as 0-persistent





### CSMA: collisions???

- May happen due to propagation delay
- Transmission time is entirely wasted
- Distance between stations plays a fundamental role in the collision probability



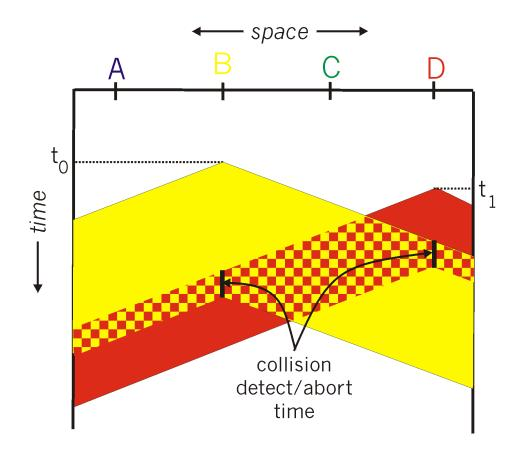


# CSMA/CD (Collision Detection)

- CSMA/CD Builds on top of CSMA
  - Try to understand when a collision occurs and stop transmission
  - Wasted time is reduced
- Collision detection:
  - Easy on wired LANs: Simple power measurement with threshold comparison between transmitted and received power
  - Practically impossible in WLANs
    - Half Duplex
    - Power fluctuation/Power attenuation



# SMA/CD collision detection





# CSMA/CD: Performances

- The fundamental parameter is end to end propagation delay
  - More precisely what counts is the ration between the (average) packet transmission time and the e-t-e propagation delay
- Performances are optimal for small, slow (in terms of transmission speed) LANs with large packet dimension
- There is a minimum packet size required to identify collisions

# CSMA/CD: Performances

- The 1-persistent behavior is normally preferred for the low access delay at low loads
- The protocol is instable, just like any contention based protocol without "corrections"
  - Exponential backoff on transmissions to induce stability
  - Dimension and No. of stations limits adapted to backoff
- It's not easy to introduce traffic differentiation and priority
- This is Ethernet !!





#### **Protocols and Architectures**

understand the "world" we're moving in



#### **Architectures & Protocols**

- ITU-T & ISO definition:
  - Communication: information transfer following predefined conventions
- Communication require cooperation
- An abstract description of communication among two or more users requires a

#### reference model

 The highest level abstraction of a reference model defines a

#### network architecture





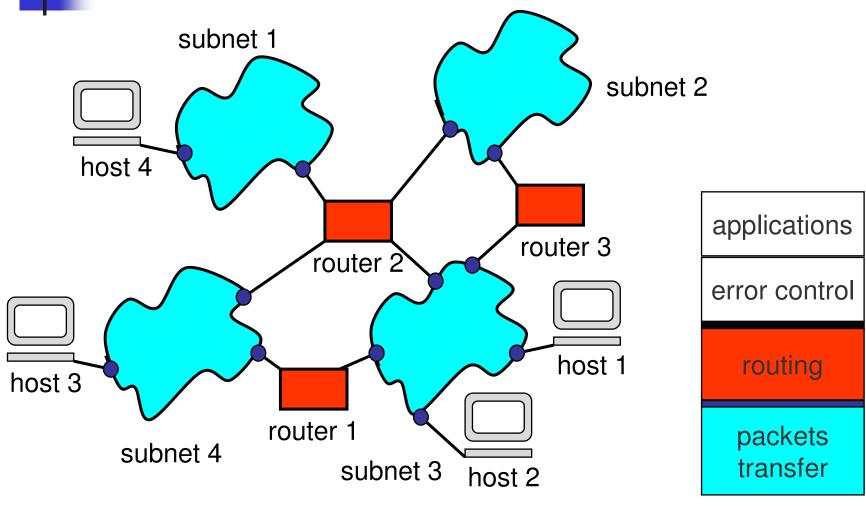
### Network (Protocol) Architecture

- A network architecture defines the *objects* and *entities* used to describe:
  - The communication process
  - Relationships among these objects/entities
  - Functions required for communication
  - Organization modes of these functions
- Modern communication architectures are layered
  - Easier design
  - Easier management
  - Easier standardization and grater modularity
  - Function separation





## Function separation: Internet



# Protocols

- ITU-T & ISO definition (once again!)
  - formal description of the procedures adopted to ensure communication among two or more objects at the same hierarchical level
- Protocol definition (design):
  - Semantic
    - The ensemble of commands and responses
  - Syntax
    - The structure of commands and responses
  - Timing
    - Temporal sequences of commands and responses (procedures)

# Protocols

- In other words:
  - Semantics
    - Algorithms
  - Syntax
    - Formats
  - Timing
    - State machines and sequential diagrams

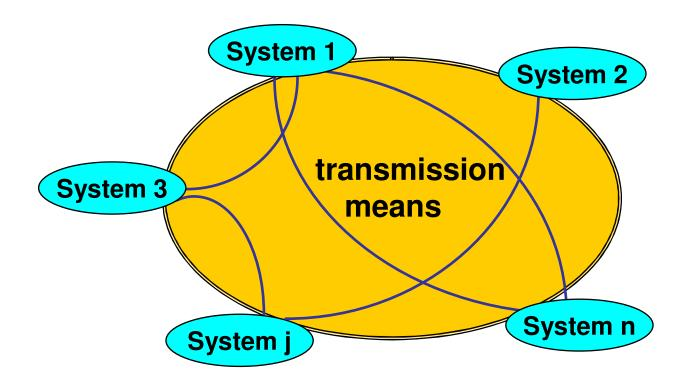


#### ISO/OSI reference model

- (Open System Interconnection) is today the basis
   (sometimes disregarded for ignorance and sometimes
   questioned for philosophy) for any protocol design, from the
   physical layer to the application layer ... to overlay
   structures such as web-services and peer-to-peer systems
- We are talking about principles, not the detailed functionalities and not even the detailed layers, objects, entities

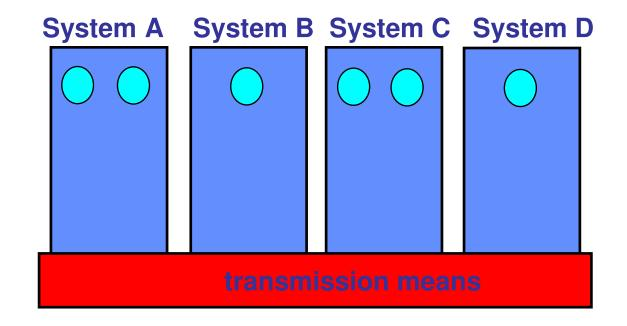


#### **OSI Reference Model**





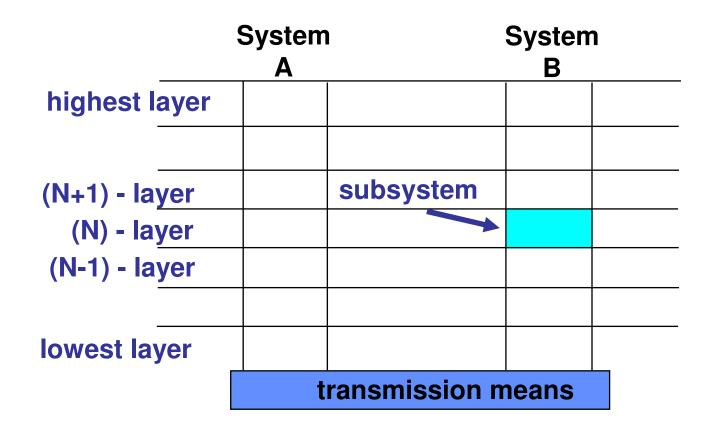
#### **OSI Reference Model**





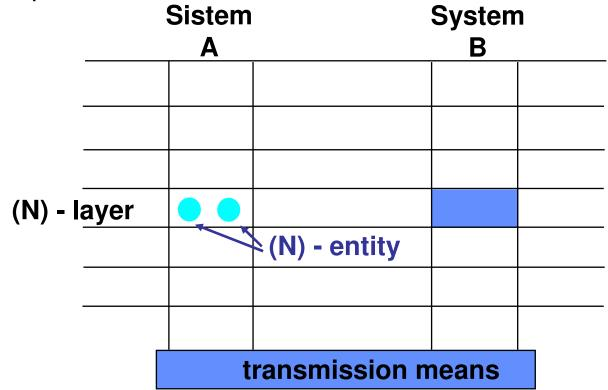








- Active elements in a sub-systems
- Fulfill layer operations
- Interact with peer entities

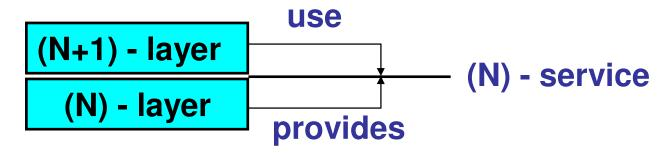


# Layering

- Each Layer (N)
  - Provides services to the upper layer (N+1)
  - using
    - (N-1) Services
    - Own functions
- Identify:
  - service providers
  - service users
  - SAP (Service Access Points)

## Services

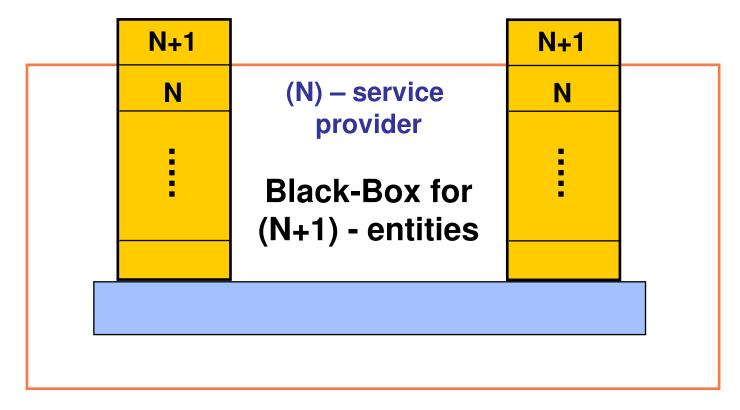
 N-layer users –(N+1) – entities– cooperate and communicate using the (N)-service provided by the (N)service provider



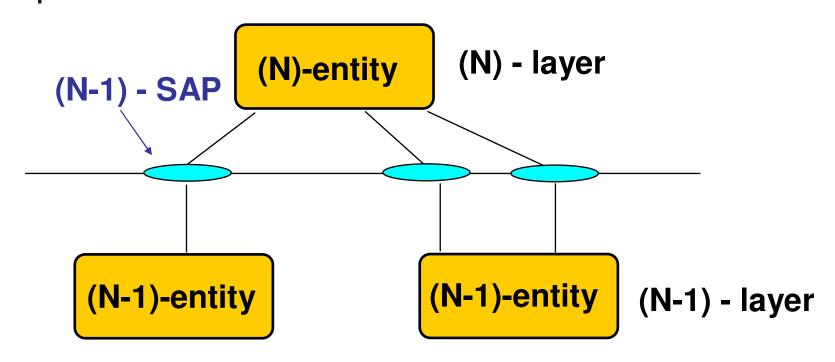
 In TCP/IP this are the "socket" between application layer protocols and TCP/UDP



#### (N) - service

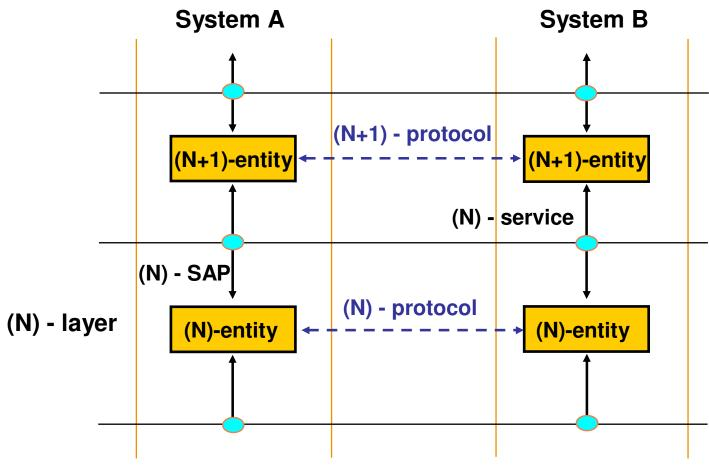




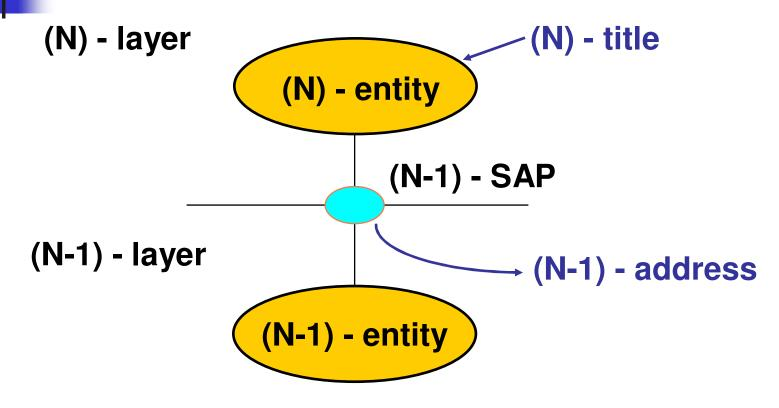


In Internet we have many different names for SAPs, from sockets to buffer to simply c-functions non formally named (e.g., the "ethernet" interface of Linux kernels

### Protocols



### Indirizzi



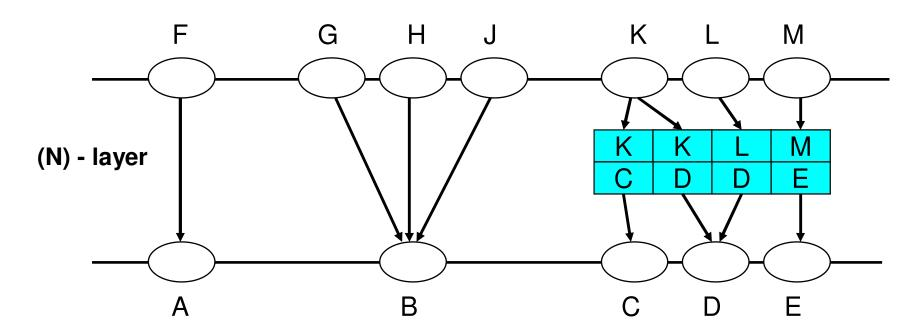
In TCP/IP addresses are named "port", "protocol", depending on the layers

Notice the differences/similarities with IP-addresses





#### Mapping Types

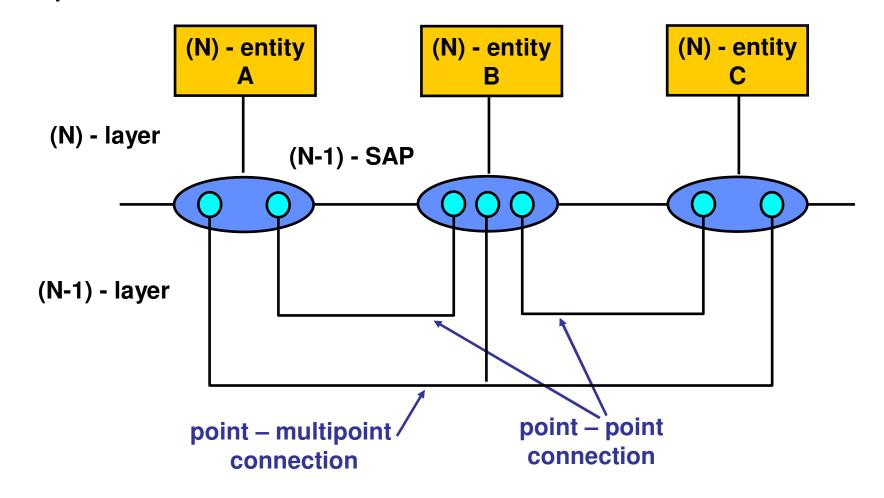


one-to-one hierarchical

tabular



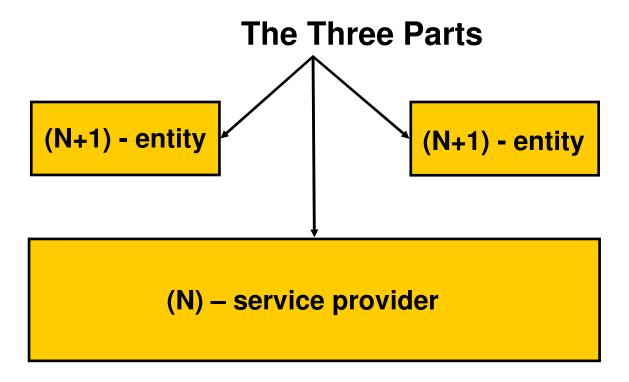
#### Connections





#### Agreements

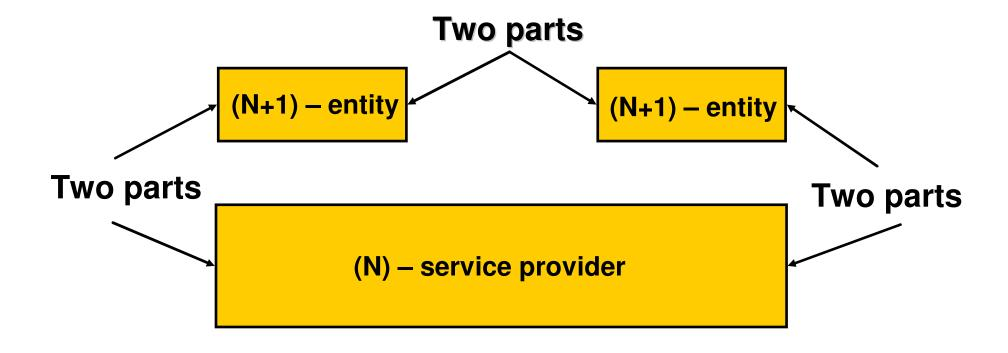
### Three parts agreement: connection oriented communications





#### Agreements

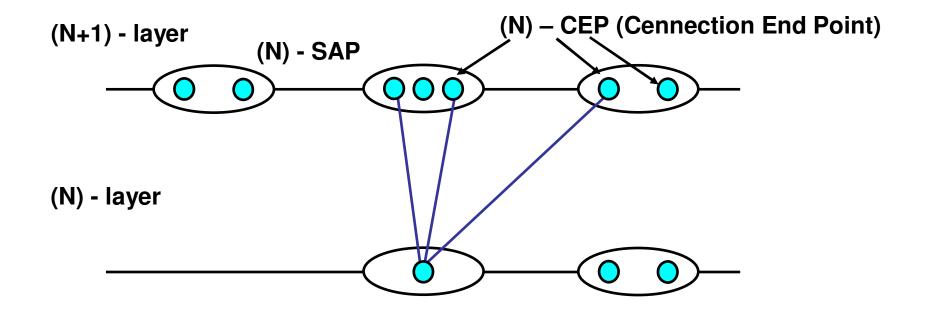
### Two parts agreement: connectionless communications





#### **Connections**

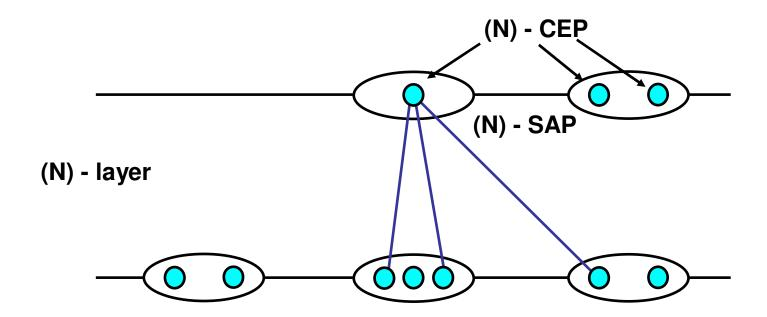
 Multiplexing (N) – connections onto a (N-1) – connection





#### Connections

(N) – connection splitting onto multiple
 (N-1) – connections



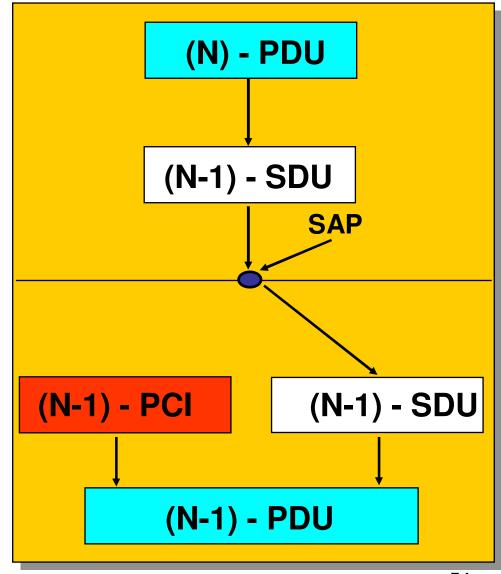


#### **PDU Formation**

(N) - layer

interface

(N-1) - layer



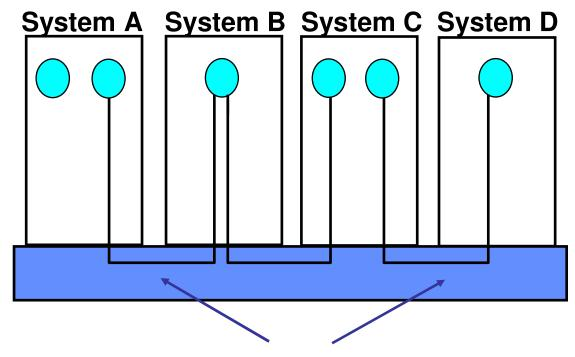


#### **PDU Formation**

- Data Units can be
  - segmented
  - concatenated
- Segmentation may follow two "paths"
  - Building more (N) PDUs from one (N) SDU
  - Generating more (N-1) SDUs from one (N) PDU
- Similarly for concatenation
- Often both processes are called segmentation for the sake of brevity

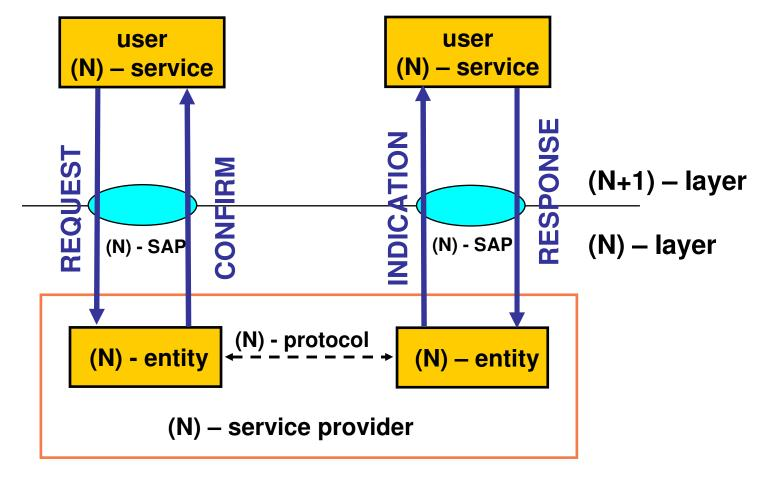


#### **Information Transfer**



Information "physical" path

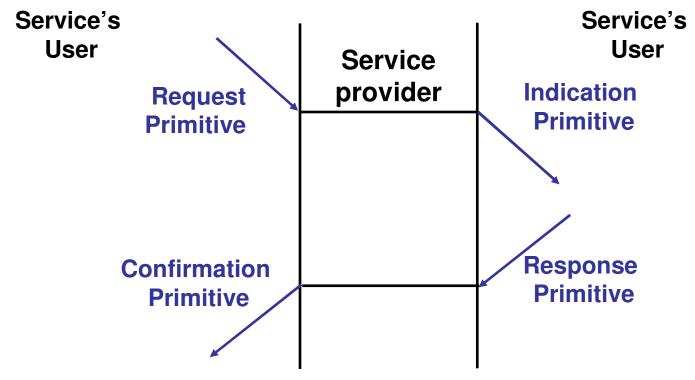
### Primitives





#### Primitives' Use

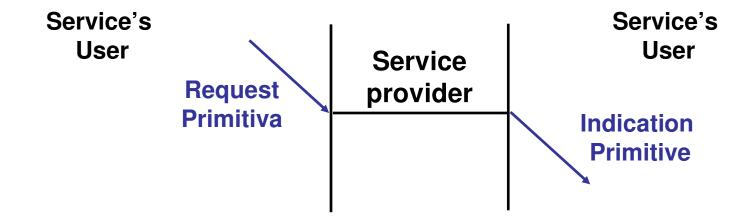
#### **Confirmed Service**





#### Primitives' Use

#### **Un-Confirmed Service**





#### Primitives' Use

#### **Service Provider Initiated**




# Nomadic Communications & WLANs

characterized by LAN-like wireless access
typically use Internet upper layers
requires some means to handle portability and (sometimes)
local mobility



#### LAN Protocols

- Standardization process started in the '80s by IEEE 802 project:
  - 802.1: LAN *Internetworking*
  - 802.2: LLC Sublayer
  - 802.3: CSMA/CD: *Ethernet* is a small (1-bit in the header) variation of 802.3
  - 802.4: *Token Bus*
  - **■** 802.5: *Token Ring*
  - 802.6: DQDB (for MANs)



#### LAN Protocols

- Work is still going on in many technical committees and new committees are founded every year (or close to):
  - 802.7: Broadband Technical Advisory Group
  - 802.8: Fiber-Optic Technical Advisory Group
  - 802.9: Integrated Data and Voice Networks
  - 802.10: Network Security
  - **802.11: Wireless Networks (/a/b/g/h/f/s/n/p/...)**
  - 802.12: 100base VG
  - 802.13: 100base X
  - **802.15: Personal Area Networks (.1 [Bluetooth] ... .4 (ZigBee))**
  - **802.16: Wireless MAN (WiMax & Co.)**
  - **I** ...

